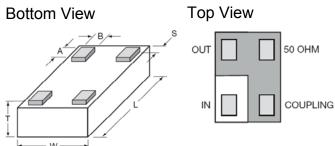
Γ	1	2	3	4	5	6
	Product Name:	ZX050-CP0603 Dire	ctional Coupler CP0603 bro	eakout Adapter SMA		
F	Product Description:	of ANY CP0603 SMD packa	coupler Breakout Adapter energy device using 50 $\Omega$ ( Ohm layer PCBoard with improve	is) 35µ gold plated SMA co	nnectors as	o dividorem S
		Ideal evaluation, bringup, ar	nd testing of ANY coupler usi	ing CP0603 footprint packag	Jes.	0.4"(10mm)
-		Available GND test point he	ader for system ground refer	rence.		
Е	Application:	Bringup, Characterization, te	sting, development, modular	design evaluations		And
	Target DUT :	Designed specifically for use	with CP0603 SMD devices	with SMA connector access	Simplified	Block Diagram:
	Pitch:	CP0603 SMD package or eq	uivalent			
	Headers:	Ground test point - 0.025" SC	Q with 0.32" (5.6mm) post he	ight	SMA1	IN OUT SMA2
D	DUT Package:	Surface Mount, 4 pin packag	e –			
	<b>SMA:</b> Impedance: 50Ω Temp Range: -65°C +	165°C			49.9 0.01% 0605 SMD	

Temp Range:	-65°C	+165°C
Vibration:	MIL-S	D-202, Method 213
Frequency Rar	nge:	DC – 12GHz
Working Voltag	ge:	335V max
Withstand Volta	age:	1000V rms
Center Contact	t:	≤3mΩ
Outer Contact:		≤2mΩ
Insulation resis	stance:	≥5000MΩ
VSWR Straight	t:	≤1.15 ( 0.8 <b>-</b> 2.5G)
ren cellaigh		<b>_</b> 1.10 ( 0.0 <b>_</b> 10 <b>0</b> )

DIMENTIONS	( mm)
------------	-------

Pac	ckage	UNIT	Α	В		s	Т	W
		max	0.30	0.25	1.70	0.10	0.70	0.94
CP	0603	Typical	0.25	0.20	1.60	0.05	0.60	0.84
		min	0.20	0.15	1.50	0.00	0.50	9.74
		max	0.30	0.25	1.70	0.10	0.70	0.94
DFN	-4-0603	Typical	0.25	0.20	1.60	0.05	0.60	0.84
		min	0.20	0.15	1.50	0.00	0.50	9.74

UTLINE Version	REFERENCES					
	IEC	JEDEC	JEITA			
CP0603						
DFN-4-0603						






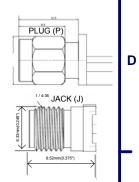
ALL ZEBAX TECHNOLOGIES DESIGN SPECIFICATIONS, DRAWINGS, PUBLICATIONS, AND OTHER DOCUMENTS (TOGETHER AND SEPARATELY, "MATERIALS") ARE BEING PROVIDED "AS IS." ZEBAX MAKES NO WARRANTIES, EXPRESSED, IMPLIED, STATUTORY, OR OTHERWISE WITH RESPECT TO THE MATERIALS, AND EXPRESSLY DISCLAIMS ALL IMPLIED WARRANTIES OF NO INFRINGEMENT, MERCHANTABILITY, AND FITNESS FOR A PARTICULAR PURPOSE.

Information furnished is believed to be accurate and reliable. However, Zebax Technologies assumes no responsibility for the consequences of use of such information or for any infringement of patents or other rights of third parties that may result from its use. Specifications mentioned in this publication are subject to change without notice. This publication replaces all other information previously supplied. Zebax Technologies products are not authorized as in life support devices or systems.

С

В





С

В

## **Ordering INFO:**

SMA1	SMA2	SMA3
Jack	Jack	Jack
Plug	Jack	Plug
Cus	tomer req	uirement

Part Number ZX050-CP0603-JJJ ZX050-CP0603-PJP ZX050-CP0603-XXX

-XXX orders, please specify type of SMA for placement of SMA1, 2, and 3 when ORDERING

NOTE: ZX050-CP0603 is shipped without DUT. Zebax offers FREE DUT installation for any order. Please email for instructions

ALL ZEBAX products are RoHS compliant and Lead Free unless otherwise indicated.

EBAX TECHNOLOGIES ANTA CRUZ, CA U.S.A (831) 2 2 2 - 0717 WW.ZEBAX.COM				
PECIFIED DIMENSIONS	ASSEMBLY DI	ASSEMBLY DRAWING		
RE INCHES (MM). DHS COMPLIANT	-	ITEM: ZX050-CP0603		
ESCRIPTION: CP0603 Directional Coupler breakout adapter SMA				
	DRAWN:	REVISSION: 1.0		
M. MARINA	SLAVIK	SHEET: 1 OF 1		
7		0	-	