ZX050-SOT23 (TO-236AB) **Product Name:** SOT23 (TO236AB) breakout adapter SMA

Product Description: SOT23 (TO236AB) Breakout Adapter enabling characterization, functional testing of ANY SOT23 (TO236AB)

packaged device using 50 Ω (Ohms) 35μ gold plated SMA connectors as access point. Designed in 4 layer

PCBoard with improved signal integrity and crosstalk.

Ideal evaluation, bringup, and testing of any discrete component such as ESD diode using SOT23 (TO236AB)

footprint package.

Available GND test point for ease of accessing inner GND layers along with top and bottom GND fills.

Bringup, Characterization, testing, development, modular design evaluations Application:

Target DUT: Designed specifically for any SOT23 (TO236AB) SMD device with SMA connector access

Standard SOT23 (TO236AB) SMD package or equivalent Pitch:

Headers: Ground access test point (GND) - 0.025" SQ with 0.32" (5.6mm) post height

DUT landing pads: Surface Mount, 3 pin package – Body 2.9x1.3mm (Length Width) or equivalent

DIMENTIONS (mm)

	, , ,	,								L
U	NIT	Α	В	С	D	F	G	Н	L	
	max	0.51	1.40	2.50	1.030	0.600	2.05	3.00	0.61	
mm	Typical	0.40	1.30	2.40	0.915	0.535	1.83	2.90	0.55	
	min	0.37	1.20	2.30	0.890	0.450	1.78	2.80	0.45	

OUTLINE Version	REFERENCES						
COTEME VOIGION	IEC	JEDEC	JEITA				
SOT23		TO236AB	SC-59				

SMA:

50Ω Impedance:

Temp Range: -65°C +165°C

Vibration: MIL-STD-202, Method 213

Frequency Range: Working Voltage:

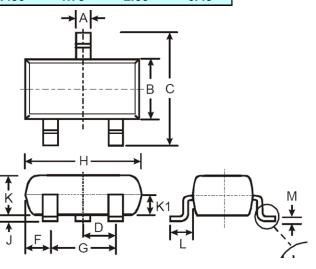
DC – 12GHz 335V max

Withstand Voltage: 1000V rms

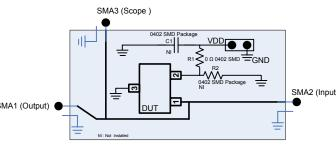
Center Contact: $<3m\Omega$ **Outer Contact:** $<2m\Omega$

Insulation resistance: ≥5000MΩ

VSWR Straight: $\leq 1.15 (0.8-2.5G)$



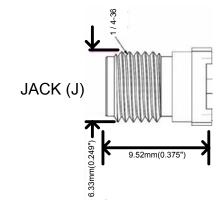




0.4"(10mm)

SMA1

PLUG (P)



Ordering INFO:

Part Number 1 2 3 ZX050-SOT23- J J J ZX050-SOT23- PP J

1.2"(30.5mm)

ZX050-SOT23- X X X

-XXX orders, please specify the required SMA type connectors when ordering as "the instuction" or Note".

ZX050-SOT23-PPJ

NOTE: ZX050-SOT23 is shipped without DUT. Zebax offers FREE DUT installation for any order. Please email for instructions

ALL ZEBAX products are RoHS compliant and Lead Free unless otherwise indicated

ZEBAX TECHNOLOGIES

SANTA CRUZ, CA U.S.A (831) 2 2 2 - 0717 WWW.ZEBAX.COM

SPECIFIED DIMENSIONS ARE INCHES (MM).

ASSEMBLY DRAWING

ITEM: ZX050-SOT23 (TO236AB)

DESCRIPTION: SOT23 (TO236AB) breakout adapter SMA

CHECKED: M. MARINA

DRAWN: SLAVIK REVISSION: 1.0 SHEET: 1 OF 1

SMA2

Ε

ALL ZEBAX TECHNOLOGIES DESIGN SPECIFICATIONS, DRAWINGS, PUBLICATIONS, AND OTHER DOCUMENTS (TOGETHER AND SEPARATELY, "MATERIALS") ARE BEING PROVIDED "AS IS." ZEBAX MAKES NO WARRANTIES. EXPRESSED. IMPLIED, STATUTORY, OR OTHERWISE WITH RESPECT TO THE MATERIALS, AND EXPRESSLY DISCLAIMS ALL IMPLIED WARRANTIES OF NO INFRINGEMENT, MERCHANTABILITY, AND FITNESS FOR A PARTICULAR PURPOSE.

Information furnished is believed to be accurate and reliable. However, Zebax Technologies assumes no responsibility for the consequences of use of such information or for any infringement of patents or other rights of third parties that may result from its use